

Injection Site Selection:

- ection Site Selection: The injection sure for administration is normally in the **outer thigh muscle** (Figure 1) . If the individual is thinly-built, then the injection

The following information about weapons of mass destruction was adapted, with permission, from the Santa Clara County Emergency Medical Services 2006 BLS/ALS Field Manual.

WEAPONS OF MASS DESTRUCTION GUIDELINES

CONTENTS

NERVE AGENT ANTIDOTE ADMINISTRATION	1
COPING WITH AN ATTACK	5
BIOLOGICAL ATTACKS	6
CHEMICAL ATTACKS	13
"DIRTY BOMB" ATTACK	

NERVE AGENT ANTIDOTE ADMINISTRATION

INTRODUCTION

Nerve gas autoinjectors are to be used when EMS personnel are exposed to nerve agents (Sarin, Suman, Tabum, Vx) and have signs and symptoms of nerve agent exposure, or when EMS personnel treat victims in an MCI situation in the hot zone.

EQUIPMENT

- Mark 1 autoinjector antidote kit containing:
 - **Atropine** autoinjector (2 mg in 0.7 ccs)
 - **Pralidoxime Chloride** autoinjector **2-PAM** (600 mg in 2 cc's)
- Additional Atropine (2 mg) autoinjectors

PROCEDURE

If you experience any or all of the nerve agent poisoning symptoms, you must IMMEDIATELY self-administer the nerve gas antidote.

Injection Site Selection:

- The injection sure for administration is normally in the **outer thigh muscle** (Figure 1). It is important that the injections be given into a large muscle area.
- If the individual is thinly-built, then the injections should be administered into the **upper outer quadrants of the buttocks** (Figure 2).

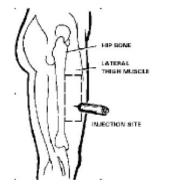



Figure 1. Thigh injection site

Figure 2. Buttocks injection site



MARK I antidote kit

Arming the Autoinjector:

- Immediately put on your protective mask.
- Remove the antidote kit.
- With your non-dominant hand, hold the autoinjectors by the plastic clip so that the larger autoinjector is on top (Figure 3A) and both are positioned in front of you at eye level.

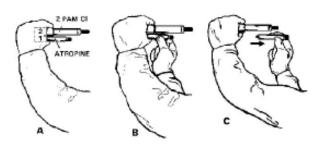


Figure 3. Removing Atropine autoinjector from the clip

- With your dominant hand grasp the **Atropine** autoinjector (the smaller of the two) with the thumb and first two fingers (Figure 3B). DO NOT cover or hold the needle end with your hand, thumb, or fingers--you might accidentally inject yourself. An accidental injection into the hand WILL NOT deliver an effective dose of the antidote, especially if the needle goes through the hand.
- Pull the injector out of the clip with a smooth motion (Figure 3C). The autoinjector is now armed.

The San Luis Obispo County EMS Agency, due to regulatory constraints, does not directly authorize self-administration of medications. Any agency or provider which elects to utilize these procedures for the purpose of self-administration should obtain approval and authorization from their own risk management and/or medical director.

Administering the antidote to yourself:

- Hold the autoinjector with your thumb and two fingers (pencil writing position). Be careful not to inject yourself in the hand!
- Position the green (needle) end of the injector against the injection site (thigh or buttock) (Figure 4). DO NOT inject into areas close to the hip, knee, or thigh bone.

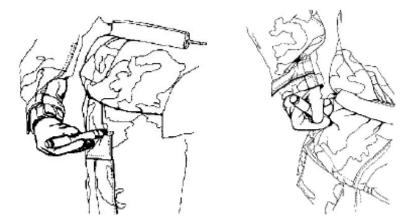


Figure 4. Thigh and buttock sites for self-administration

- Apply firm, even pressure (not jabbing motion) to the injector until it pushes the needle into your thigh (or buttocks). Using a jabbing motion may result in improper injection or injury to the thigh or buttocks.
- Hold the injector firmly in place for at least 10 seconds. Firm pressure automatically triggers the coiled spring mechanism. This plunges the needle through the clothing and into the muscle, and at the same time injects the antidote into the muscle tissue.
- Carefully remove the autoinjector from your injection site.
- Next, pull the **2 PAM** injector (the larger of the two) out of the clip (Figure 5).



Figure 5. Removing 2 PAM autoinjector from clip

- Inject yourself in the same manner as the steps above, holding the black (needle) end against your outer thigh (or buttocks) (Figure 4).
- Massage the injection sites, if time permits.
- After administering the first set of injections, wait 5 to 10 minutes. After administering one set of injections, you should initiate decontamination procedures, as necessary, and put on any remaining protective clothing.

Atropine only should be repeated as needed. (Note: Multiple does of Atropine may be needed – see Dosage Scheme for Mark 1 Administration below.)

Administering the antidote to another in the Hot Zone:

- Ensure appropriate personal protective actions and patient protection to eliminate or reduce additional contamination/exposure.
- Squat, DO NOT kneel, when masking the casualty or administering the nerve agent antidotes to the casualty. Kneeling may force the chemical agent into or through your protective clothing.
- Position the casualty on his or her side (swimmers position).
- Position yourself near the casualty's thigh.
- The procedure for site selection and medication administration is the same as outlined above.

Atropine only should be repeated as needed. (Note: multiple doses of Atropine may be needed – see Dosage Scheme for Mark 1 Administration below.)

DOSAGE SCHEME FOR MARK 1 ADMINISTRATION

By autoinjector for self-administration or use in the hot zone.

Signs & Symptoms	Onset	# of autoinjectors to use:
Vapor: small exposure Pinpoint pupils Runny nose Mild SOB	Seconds	MARK 1 autoinjector antidote kit– 1 dose initially (containing Atropine and 2-PAM) May repeat x1 in 10 minutes
Liquid: small exposure • Sweating • Twitching • Vomiting • Feeling weak	Minutes to Hours	MARK 1 autoinjector antidote kit– 1 dose initially (containing Atropine and 2-PAM) May repeat x1 in 10 minutes
Both: large exposure Convulsions Apnea Copious secretions	Seconds to Hours	MARK 1 autoinjector antidote kit– 3 doses initially (containing Atropine and 2-PAM)

COPING WITH AN ATTACK

A QUICK GUIDE TO DEALING WITH BIOLOGICAL, CHEMICAL, AND "DIRTY BOMB" ATTACKS

Adapted from a document by Patricia Coomber, PhD (LtCol, USAF) and Robert Armstrong, PhD (COL, USAR) at the Center for Technology and National Security Policy, National Defense University, Fort McNair, Washington DC. (<u>http://www.ndu.edu/ctnsp/index.htm</u>) (This document may be reproduced locally)

Biological Attack	Chemical Attack	"Dirty Bomb" Attack
 BEFORE ATTACK: Stockpile 3 days pf nonperishable food. Stockpile 3 days of water (3 gallons for each person). Develop family contact plan (how to get in touch via phone, Internet, or other method). Stockpiling antibiotics is NOT recommended. Purchasing a gas mask is NOT recommended. Purchasing a gas mask is NOT recommended. AFTER ATTACK: If possible, remain at home. You have time treatment does not have to start immediately. Listen to local news if needed, you will be told where to obtain treatment. Do NOT immediately rush to the emergency room. 	 BEFORE ATTACK: Stockpile 3 days of nonperishable food. Stockpile 3 days of water (3 gallons for each person). Develop family contact plan (how to get in touch via phone, Internet, or other method). Purchasing a gas mask is NOT recommended. AFTER ATTACK: IMMEDIATELY leave the chemical attack area. IMMEDIATELY remove contaminated clothing and shower or flush with water if you were exposed. Avoid puddles of liquid. Chemical clouds blow away quickly. No NOT immediately rush to the emergency room unless you have breathed in chemical fumes, or have contamination on your skin. 	 BEFORE ATTACK: Stockpile 3 days of nonperishable food. Stockpile 3 days of water (3 gallons for each person). Develop family contact plan (how to get in touch via phone, Internet, or other method). Stockpiling antibiotics is NOT recommended. Purchasing potassium iodide tablets, a Geiger counter or a gas mask is NOT recommended. AFTER ATTACK: You have time —the amount of radiation from a "dirty bomb" is unlikely to cause radiation sickness or cancer. Follow instructions of emergency personnel. Leave the area b y foots; do NOT use public transportation, to avoid contaminating buses, subways. Do NOT immediately rush to the emergency room.

If you suspect disease from a potential bioterrorism event, immediately call your on-duty supervisor and alert the San Luis Obispo County EMS Agency.

BIOLOGICAL ATTACK

Adapted from a document by Patricia Coomber, PhD (LtCol, USAF) and Robert Armstrong, PhD (COL, USAR) at the Center for Technology and National Security Policy, National Defense University, Fort McNair, Washington DC. (<u>http://www.ndu.edu/ctnsp/index.htm</u>) (This document may be reproduced locally)

Threat: SMALLPOX	Contagious: YES
(Viral Infection)	
Enters the body by being breathed in	
Immediate Action:	

- Stay at home; tune to radio or television for instructions.
- DO NOT go to an emergency room unless you are sick.
- Smallpox is contagious; health officials may advise wearing a face mask when you go out.
- Infected persons should be isolated.
- After smallpox exposure, victim has a few days to get the vaccine (see treatment/prevention column).

Symptoms:

- Rash appears 2-3 days after infection.
- Within 1-3 days after rash appears, the rash becomes raised bumps and pus-filled blisters.
- Blisters crust, scab, and fall off after 3 weeks, leaving a pitted scar.
- Victim is infectious until all scabs fall off.

- Before exposure, smallpox vaccine can prevent the disease.
- After exposure, vaccination within 3 days will completely prevent or significantly modify effects of disease in most people.
- Vaccination 4-7 days after exposure may modify severity of disease.
- Persons treating smallpox victims should be vaccinated and wear gloves, gowns, and masks.
- Insure that clothing, towels, bed sheets, etc. are not used by uninfected persons.
- Bleach will kill the virus on surfaces. Do NOT drink bleach or use on skin.

Threat: ANTHRAX

Contagious: NO

(Bacterial infection)

Enters the body through:

- Cuts in skin (cutaneous form)
- Being breathed in (inhalation form)
- The mouth (ingested form for example, on contaminated food)

Immediate Action:

- Stay at home; tune in to the radio or television for instructions.
- DO NOT go to an emergency room unless you are sick.
- Antibiotics for anthrax are effective in the first 1-6 days.
- Antibiotics must be prescribed/administered by medical personnel.

Symptoms:

- Symptoms usually occur within 7 days.
- Skin anthrax starts with bump like an insect bite; in 1-2 days becomes a swelling, then painless open sore.
- Anthrax breathed into the body (inhalation anthrax) has flu-like symptoms.
- Ingested anthrax has symptoms like food poisoning.

- Antibiotics are effective if started within 1-6 days after infection.
- Vaccination may also be recommended in some cases.
- Anthrax is not contagious.
- Bleach can kill the bacteria on surfaces. Do NOT drink bleach or use on skin.

Contagious: YES

Threat: PLAGUE

(Bacterial Infection) Enters through the body:

- Being breathed in (inhalation form)
- Bites from fleas from infected rodents

Immediate Action:

- Stay at home; tune in to radio or television for instructions.
- DO NOT go to an emergency room unless you are sick.
- Begin prescribed antibiotics as soon as possible.
- Infected persons should be isolated.
- Inhalation form of plague is contagious persons with a cough or sneezing should be considered infectious.
- Health officials may ask you to wear a mask over your nose or mouth when you go out.

Symptoms:

- Symptoms occur within 1-6 days after exposure.
- High fever, painful/swollen lymph nodes (armpits and neck), cough and difficult breathing.

- Rapid use of antibiotics is effective.
- Infected persons should be isolated.
- Heat, sunlight or bleach will kill the plague bacteria on surfaces. Do NOT drink bleach or use directly on skin.
- Mask should be worn at all times when dealing with infected persons.

Threat: TULAREMIA

Contagious: NO

(Bacterial Infection)

Enters the body through:

- Tick bite
- Being breathed in (inhalation form)
- The mouth (ingested form from contaminated food)

Immediate Action:

- Stay at home; tune in to radio or television for instructions.
- DO NOT go to an emergency room unless you are sick.
- Victims have 3-5 days to start antibiotics.
- Antibiotics must be prescribed/administered by medical personnel.
- Even without antibiotics, death is <u>unlikely</u>.

Symptoms:

- Fever, chills, headaches, weakness occur in 3-5 days.
- Eye infections will occur first in most cases.

Treatment: (if exposed)

- Antibiotics are very effective and should be started within 3-5 days of infection.
- Standard disinfectants and mild heat will kill the organism.

Threat: BOTULISM

Contagious: NO

(Bacteria which produces a poison or toxin)

The toxin cannot penetrate intact skin, it enters the body through:

- Cuts in the skin (cutaneous form)
- Being breathed in (inhalation form)
- The mouth (ingested form from contaminated food)

Immediate Action:

- Stay at home; tune in to radio or television for instructions.
- DO NOT go to an emergency room unless you are sick.
- If you have been exposed, obtain antitoxin treatment from medical staff as soon as possible.

Symptoms:

• Blurred vision and difficulty swallowing or speaking occur within 2-3 days.

- Medical authorities must administer antitoxin.
- Treatment requires hospitalization.
- Soap and water will inactivate toxin. Do NOT drink bleach or use on skin.

Threat: HEMORRHAGIC FEVERS

Contagious: YES

(Viral infection)

Infection spreads through the body fluids (blood, urine, stool saliva) from infected persons.

Immediate Action:

- Stay at home; tune in to radio or television for instructions.
- DO NOT go to an emergency room unless you are sick.
- If infected, seek immediate medical care.

Symptoms:

• Fever, muscle aches, diarrhea begins within 3-5 days of infection.

Treatment: (if exposed)

- Medical personnel will administer antiviral drugs.
- Some hemorrhagic fevers respond to antiviral drugs.
- Infected persons should be quarantined.
- Bleach will kill the organisms on surfaces. Do NOT drink bleach or use on skin.

Threat: RICIN

Contagious: NO

(Poison, or toxin, from castor beans) Enters the body through:

- Cuts in the skin (cutaneous form)
- Breathed in (inhalation form)
- Mouth (ingested form from contaminated food)

Immediate Action:

- Stay at home; tune in to radio or television for instructions.
- DO NOT go to an emergency room unless you are sick.
- There is no vaccine or antitoxin available.

Symptoms:

- Fever, tight chest, cough and respiratory problems occur within a few hours if ricin is inhaled.
- If ingested, can cause intestinal bleeding and damage to kidneys and liver.

- No vaccine or antitoxin is available, patients given supported care.
- The toxin is inactivated by bleach or soap and water. Do NOT drink bleach or us on skin.

FAQs FOR BIOLOGICAL ATTACK

What should I do to protect my family and myself if a biological agent were released in my community?

Emergency management teams will let you know if you need to evacuate the area. Self-isolation will protect you and your family from contagious diseases. Most agents are destroyed by bleach, or in some cases, soap and water. Do NOT drink bleach or use on skin.

What should I do if I'm in a building during a biological attack?

Stay in your area so you don't kick up dust. Cover your mouth with a handkerchief or clothing. If a letter or package is the source of the biological material, close the doors and windows of the room where the source is located and turn off air conditioning, heating and fans. Shout only as a last resort as shouting can cause you to inhale dangerous amounts of dust.

Is there a way to distinguish anthrax from a cold or flu?

A runny nose is a rare symptom of anthrax. A person who has a runny nose along with other common flu-like symptoms is far more likely to have the common cold or flu than to have anthrax. Flu-like symptoms outside the "flu season" should trigger medical attention.

If smallpox is released in a cloud (aerosol) form, how long does the virus survive?

The smallpox virus is fragile. In lab experiments, when smallpox is put into a cloud form, 90% of the smallpox virus die within 24 hours; in the presence of sunlight this percentage is even greater.

Is smallpox contagious before the symptoms show?

A person with smallpox is sometimes contagious with onset of fever, but the person becomes most contagious with the onset of rash. The infected person spreads the disease into the air with his breath and from the scabs. Infected persons are contagious until the last smallpox scabs fall off.

If someone is exposed to smallpox, is it too late to get a vaccination?

Vaccination within 3 days of exposure will completely prevent or significantly reduce the severity of the disease in the vast majority of people. Vaccination 4 to 7 days after exposure likely offers some protection from disease or may modify the severity of disease.

Should I keep a stockpile of antibiotics?

No. There is no single pill that can protect against all types of biological agents, and antibiotics have a limited shelf life before they lose their strength. Also, antibiotics can cause side effects, and unless you store and take the drug properly, it may not work or may cause you to become ill. For most bacterial agents, the antibiotic regime must be specific for the agent and prescribed by medical personnel.

Is it safe to drink water from the tap?

It would be extremely difficult for a terrorist to contaminate our drinking water supplies to cause widespread illness. Anything deliberately put into the water supply would be greatly diluted, and water treatment facilities routinely filter the water supply and add chlorine in order to kill harmful germs. However, citizens can protect themselves by boiling their drinking water, which would kill any microorganisms that may have survived the municipal filtration systems.

Page 11

San Luis Obispo County EMS Agency Weapons of Mass Destruction Guidelines

How can I recognize a bioterrorism hoax?

If you are not sure whether a bioterrorism report is true or not, check with credible sources, such as CDC's Health-Related hoaxes and rumors web site at <u>http://www.cdc.gov/hoax_rumors.htm</u>. A number of internet sites are available regarding urban legends and hoaxes, such as the Urban Legend Reference Page at <u>http://www.snopes2.com</u> and the Computer Incident Advisory Committee, and Department of Energy's HoaxBusters site at <u>http://hoaxbusters.ciac.org</u>. You can also get more information from Centers for Disease Control and Prevention Public Resource

Hotline (CDC):

English (888) 246-2675 Espanol (888) 246-2857 TTY (886) 874-2646

Should I purchase disposable masks as part of a home emergency disaster kit?

Having disposable masks in a home emergency disaster kit is not a bad idea, but they are not absolutely necessary. In an emergency, you can get the same amount of protection by placing an article of clothing – a shirt or blouse, or a handkerchief – over your mouth and nose. It will be likely several days before we recognize that a biological weapon has been used against us. In some cases, even several days after an attack, medical authorities may want you to wear a simple paper mask when you go outside, so having them on-hand would be convenient. (Listen to the radio and television for instructions.) Paper masks offer little, if any, protection against chemical weapons, though. In an emergency, simply covering your mouth and nose with clothing-until you are out of the danger area-is a better idea. Remove the covering and breathe fresh air once you are out of the chemical cloud. In a situation where there is a lot of dust and debris – for example, following any type of explosion – it is a good idea to cover your mouth and nose to prevent your lungs from being damaged.

CHEMICAL ATTACK

Adapted from a document by Patricia Coomber, PhD (Lt.Col, USAF) and Robert Armstrong, PhD (COL, USAR) at the Center for Technology and National Security Policy, National Defense University, Fort McNair, Washington DC (<u>http://www.ndu.edu/ctnsp/index.html</u>)

Contagious: NO

Threat: NERVE AGENTS

(VX, Sarin, Tabum) Can be liquid or gas Enters the body through:

- Skin and eyes
- Breathing in (inhalation)
- The mouth (ingested form from contaminated food)

Immediate Action:

- Immediate actions for all chemical agents are very similar.
- If you are exposed, the effects will appear fairly rapidly.
- People around you may begin fainting, vomiting and have difficulty breathing.
- Birds and insects may die quickly and fall from the sky.
- IMMEDIATELY leave the area.
- Avoid puddles of liquid.
- If the attack was outside you should get into a building or car.
- If the attack was inside, get to the outside.
- If you were directly exposed, remove clothing (place in plastic bags, if possible).
- Removing contaminated clothing is more important that modesty.
- Do not remove contaminated clothing over your head; cut or tear it off to avoid contact with the eyes, nose, and mouth.
- Thoroughly flush all areas where agent contacted your skin, using nearest water available.
- Hazmat/fire crews are trained for immediate response and medical treatment is available at most hospitals.

Symptoms:

- First, pupils of the eyes shrink to pinpoints and victim begins sweating and twitching.
- Then, victim experiences runny nose, watery eyes, drooling, excessive sweating, difficult breathing, dimness of vision, nausea, and vomiting.

- Remove clothing and flush eyes and skin with plenty of water.
- Seek medical attention immediately, there are antidotes for specific chemical agents.
- Atropine, a drug normally used in hospitals to treat cardiac arrest, is an effective nerve gas antidote, but should be administered only by qualified personnel.

Threat: SULFUR MUSTARDS

Contagious: NO

Generally thick liquid, yellow or brown in color, with a slight garlic or mustard odor. Enters the body through:

- Skin and eyes
- Breathing in (inhalation)
- The mouth (ingested form from contaminated food)

Immediate Action:

- Immediate actions for all chemical agents are very similar.
- If you are exposed, the effects will appear fairly rapidly.
- People around you may begin fainting, vomiting and have difficulty breathing.
- Birds and insects may die quickly and fall from the sky.
- IMMEDIATELY leave the area.
- Avoid puddles of liquid.
- If the attack was outside, you should get into a building or car.
- IF the attack was inside, get to the outside.
- If you were directly exposed, remove clothing (place in plastic bags, if possible).
- Removing contaminated clothing is more important than modesty.
- Do not remove contaminated clothing over your head; cut or tear it off to avoid contact with the eyes, nose, and mouth.
- Thoroughly flush all areas where agent contacted your skin, using nearest water available.
- Hazmat/fire crews are trained for immediate response and medical treatment is available at most hospitals.

Symptoms:

- Mustard gas is a blistering agent, burning exposed eyes and skin, also and lungs, mouth and throat if it is breathed in (inhaled).
- Symptoms are not usually noticed until 1-6 hours after exposure.

- Remove clothing and flush the eyes and skin with plenty of water.
- Seek medical attention immediately; there are antidotes for specific chemical agents.

Threat: HYDROGEN CYANIDE

Contagious: NO

Hydrogen Cyanide is an extremely flammable, colorless gas or liquid. Enters the body through:

- Skin and eyes
- Breathing in (inhalation)
- The mouth (ingested form from contaminated food)

Immediate Action:

- Immediate actions for all chemical agents are very similar.
- If you are exposed, the effects will be fairly rapid.
- People around you may begin fainting, vomiting and have difficulty breathing.
- Birds and insects may die quickly and fall from the sky.
- IMMEDIATELY leave the area.
- Avoid puddles of liquid.
- If the attack was outside, you should get into a building or car.
- If the attack was inside, get outside.
- If you were directly exposed, remove clothing (place in plastic bags if possible).
- Removing contaminated clothing is more important that modesty.
- Do not remove contaminated clothing over your head; cut or tear it off to avoid contact with the eyes, nose, and mouth.
- Thoroughly flush all areas where agent contacted your skin, using nearest water available.
- Hazmat/fire crews are trained for immediate response and medical treatment is available at most hospitals.

Symptoms:

- Symptoms include burning and redness of the skin and eyes.
- Breathing in (inhalation of) hydrogen cyanide causes confusion, drowsiness, shortness of breath, leading to collapse.

- Get fresh air immediately.
- Flush skin and/or eyes with plenty of water.
- Seek medical attention immediately; there are antidotes for specific chemical agents.

Contagious: NO

Threat: CHLORINE

Chlorine is a greenish-yellow gas with stinging odor. Heavier than air so it will settle in low spots Enters the body through:

- Skin and eyes
- Breathing in (inhalation)
- The mouth (ingested from contaminated food)

Immediate Action:

- Immediate actions for all chemical agents are very similar.
- If you are exposed, the effects will appear fairly rapidly.
- People around you may begin fainting, vomiting and have difficulty breathing.
- Birds and insects may die quickly and fall from the sky.
- IMMEDIATELY leave the area.
- Avoid puddles of liquid.
- If the attack was outside, you should get into a building or car.
- If the attack was inside, get outside.
- If you were directly exposed, remove clothing (place in plastic bags if possible).
- Removing contaminated clothing is more important that modesty.
- Do not remove contaminated clothing over your head; cut or tear it off to avoid contact with the eyes, nose, and mouth.
- Thoroughly flush all areas where agent contacted your skin, using nearest water available.
- Hazmat/fire crews are trained for immediate response and medical treatment is available at most hospitals.

Symptoms:

• Chlorine is very harmful to the eyes and skin and can cause tearing, blurred vision, difficulty breathing and burns.

- Get fresh air immediately.
- Flush skin and/or eyes with plenty of water.
- Seek medical attention immediately; there are antidotes for specific chemical agents.

FAQs FOR CHEMICAL ATTACK

Should I purchase a gas mask as protection?

No. A mask would only protect you if you were wearing it when a chemical (or biological) attack occurs. A release of chemical (or biological) agents is most likely to be done without anyone knowing it, so you would not know ahead of time to put on your mask. Wearing your mask continuously or "just in case" an attack occurs, is impractical, if not impossible. Masks that are not properly fitted will NOT give adequate protection. For example, it is difficult to obtain a proper seal with the mask if you have facial hair such as a beard or sideburns. Protective masks do not fit small children. There are reports of accidental suffocation when people have work masks incorrectly, as happened to some Israeli civilians during the Persian Gulf War.

Should I keep a stockpile of water?

You can only live a few days without water, so it is very important that you create an emergency supply of safe water. One gallon of safe water per person per day is the bare minimum for survival. Most surplus stores can sell you inexpensive, 50-gallon plastic drums. Properly chlorinated tap water can be safely stored for up to three months. Water purification tablets are also readily available from many surplus and camping stores.

What are the signs of chemical attack?

If the attack occurs indoors:

Exit the building immediately. Avoid puddles of liquid. Once outside, if you were directly exposed to a toxic substance, discarding your modesty and shedding your clothes could save your life. Taking off your outer clothing can remove roughly 80% of the contamination hazard. Look for nearby fountain, pool or other source of water to quickly and thoroughly rinse any skin that may be exposed (e.g. jump in a pool). Water alone is an effective decontaminant. Try to remain calm. Rescuers will give medical attention to the most seriously injured individuals first. If the attack occurs outdoors:

Birds and other small animals would very quickly be overcome by a poison gas, so if birds and insects are dropping from the sky, this is an indication of a possible chemical attack. The most important thing to do is to get a physical barrier between you are the toxic cloud. Get indoors quickly – into a building or a car. Shut all windows and doors and turn off air conditioning or heater. Plug any air drafts (e.g. under doors). Call 911 and notify authorities that a hazardous gas may be present. The wind will carry the toxic hazard away within a relatively short period of time. Stay indoors, and turn on the television or radio for news. Authorities will notify you when it is safe to go outside. If you are at home, put your clothes in a plastic bag and take a shower to remove any contamination to which you may have been exposed.

"DIRTY BOMB" ATTACK

Adapted from a document by Patricia Coomber, PhD (Lt.Col, USAF) and Robert Armstrong, PhD (COL, USAR) at the Center for Technology and National Security Policy, National Defense University, Fort McNair, Washington DC (<u>http://www.ndu.edu/ctnsp/index.html</u>) (This document may be reproduced locally)

The radiation receiving facility in San Luis Obispo County is French Hospital Medical Center.

Threat: "DIRTY BOMB"

Contagious: NO

Immediate Action:

AT THE BLAST SITE:

- Follow instructions of the emergency personnel.
- Stay calm you have time decontamination does not need to begin immediately.
- REMAIN in the area until released by emergency personnel.
- Cover your mouth and nose with a handkerchief or other material. *NEAR THE BLAST SITE:*
- Stay calm you have time decontamination does not need to begin immediately.
- Cover your mouth and nose with a handkerchief or other material.
- Proceed on foot away from the area.
- Do not take public transport, so that you will not contaminate buses, subways, railcars, etc.
- If you drive a car or truck, do not use the air conditioner or heater.
- At home, remove clothing while you are outside and place in a plastic bag.
- Shower twice, wash all hair thoroughly.
- News broadcast will instruct you on how to discard contaminated clothing and how to clean your car or truck.

Symptoms:

- Symptoms depend on amount of radiation received.
- Radiation doses are referred to as the number of "rem" just like temperature is referred to as the number of degrees.
- A chest x-ray is about $1/100^{\text{th}}$ rem.
- An exposure of 5 75 rem produces few observable symptoms.
- An exposure of 75 200 rem cause vomiting, fatigue and appetite loss recovery takes a few weeks.
- An exposure of more than 300 rem cause hair loss and an inability to fight infections it is usually fatal.

Treatment: (if exposed)

- Treatments are available for some types of radiation exposure.
- Wash any open wound several times with soap and water.
- Anti-nausea drugs and painkillers can relieve some symptoms.
- Antibiotics can fight secondary infections.
- Blood transfusions may be needed.

Page 18

San Luis Obispo County EMS Agency Weapons of Mass Destruction Guidelines

FAQs FOR "DIRTY BOMB" ATTACK

What is a "Dirty Bomb?"

A "Dirty Bomb" is a conventional explosive such as dynamite package with radioactive material that scatters when the bomb goes off. (The radioactive material would likely be material stolen from hospitals, nuclear power plants, or other industrial sites. It's not the same as an atomic bomb.) Most "dirty bomb" casualties will be from the initial blast of the conventional explosive. The radioactive material that is scattered as a result of the explosion causes the "dirty" part. The TNT in such a bomb may still be more dangerous that the radioactive material. Its destructive power would depend on the size of the conventional bomb and the amount of nuclear material used.

What is Radiation?

Radiation is a form of energy that is present all around us. Different types of radiation exist, some of which have more energy that others, and some of which cause more harm to people than others. The dose of radiation that a person receives is measured in units called rem. For example, the average person gets about 1/3 of a rem from natural exposure during a year, and approximately $1/100^{\text{th}}$ of a rem from one chest x-ray. Radiation comes from man-made sources such as x-ray machines, from the sun and outer space, and from radioactive materials such as uranium in soil.

Will a "dirty bomb" make me sick?

The effects of a "dirty bomb" can vary, depending on what type of radioactive material is used and on how much material is scattered. Although a "dirty bomb" could cause serious injuries from the explosion, it would be unlikely to have enough radioactive material in a form able to cause serious radiation sickness among large numbers of people. Just because people are near a radioactive source for a short time or get a small amount of radioactive material on them does not mean that they will get radiation sickness or cancer.

However, radioactive material is much more dangerous if it gets inside your body – by eating, drinking, breathing, or through an open wound – than if it remains outside our body. If you come into contact with radioactive material from a "dirty bomb," take the following precautions: Do not eat, drink or smoke, do not lick your lips, and do not touch your hand to your face or to uncover a wound until you have left the contaminated area and have properly been decontaminated by experts.

What types of terrorist events might involve radiation?

Terrorist events could include introducing radioactive material into food or water supply (powdered or liquid radioactive material can be spread without using explosives), using explosives (like dynamite) to scatter radioactive materials (called a "dirty bomb"), bombing or destroying a nuclear facility, or exploding a small nuclear device. Although introducing radioactive material into the food or water supply would cause great concern, it probably would not cause much contamination or increase the risk of adverse health effects.

What are the signs of radiation attack?

There will be signs of an explosion, but you cannot see or smell radiation.

How fast do I have to leave the area?

For the most likely "dirty bomb," anyone who survives the explosion will actually have hours to

Page 19

San Luis Obispo County EMS Agency Weapons of Mass Destruction Guidelines

evacuate. There is no need for panic. It takes hours to accumulate enough from a "dirty bomb" to cause radiation sickness or cancer.

How can I protect myself during a radiation emergency?

If you are advised to stay at home or office:

Close all doors and windows. Turn off ventilators, air conditioners, and forced air-heating units that bring in fresh air from the outside. Only use units to re-circulate air that is already in the building. Close fireplace dampers, move to an inner room, and keep your radio tuned to the emergency response network.

<u>If you are advised to evacuate:</u> follow the directions from your officials, and if immediately available, take a flash light, portable radio, batteries, essential medicines, and cash and credit cards.

Do you recommend NOT using public transportation when evacuation from a "dirty bomb" attack, but what about using my private vehicle?

If you drive a car or truck, some radioactive material may get inside and will have to be cleaned out. Listen to local news broadcasts for instructions about cleaning your vehicle. If you drive a private vehicle, do not run the heater or air conditioner. When you get home, remove your clothing while you are still OUTSIDE and place clothing in plastic bags. Listen to local news broadcasts for instructions on how to discard these contaminated clothes.

I was miles from the detonation; am I going to be sick?

Listen to emergency broadcast information for instructions that will depend on the size of the attack, direction of the wind, and components of the "dirty bomb." It is extremely unlikely that anyone who survives the blast will become sick from radiation. In addition, your ability to have children will not be affected.

Will I be able to decontaminate my home and continue to live in it during and after the attack?

Yes. Decontamination is difficult but possible, and with reasonable effort and care you should be able to return to a normal safe life in your home.

Should I buy a radiation detector?

No. Unless you have been trained you won't be able to interpret the readings. Many of the Geiger counters available commercially are worthless and un-calibrated.

Should I purchase potassium iodide tablets for protection against radiation?

No. Potassium iodide (KI) (available over-the-counter) protects people from thyroid cancer caused by radioactive iodine, a cancer-causing agent that can be released in nuclear explosions. KI should only be taken in a radiation emergency that involves the release of radioactive iodine, such as an accident at a nuclear power plant or the explosion of a nuclear bomb. A "dirty bomb" will not contain radioactive iodine, so KI pills are of no use against the effects of a "dirty bomb."